

PERIYAR ARTS COLLEGE, CUDDALORE INTERNAL QUALITY ASSURANCE CELL



STUDENTS FEEDBACK 2020-2021-ANALYSIS

Directions : For each item please indicate your level of satisfaction with the following statement by choosing

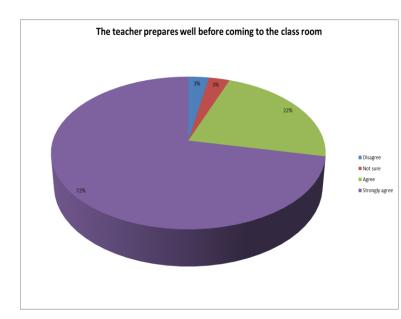
 \square a score between 0 and 4.

(4 – strongly agree, 3 - agree, 2 – not sure, 1 – disagree, 0 – strongly disagree)

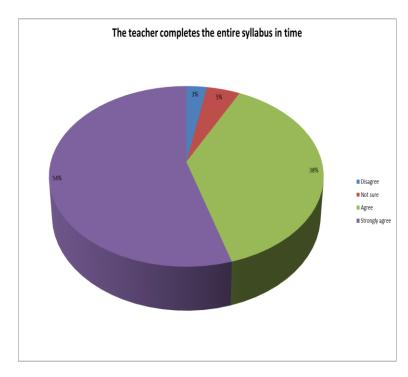
Questionnaire

Те	Teaching, Learning and Evaluation:		3	2	1	0
1.	The teacher prepares well before coming to the class room.					
2.	The teacher completes the entire syllabus in time.					
3.	The teacher communicates clearly and inspires me by his teaching.					
4.	The teacher encourages participation and discussion in class.					
5.	The teacher motivates the students to ask questions and clear the doubts of students.					
6.	The teacher uses teaching-learning aids in his/her lecture, practical classes.					
7.	Periodical thought provoking assignments are given to students as per schedule.					
8.	The teacher is regular and punctual in the class.					
9.	The teacher promotes creative/critical/analytical thinking and independent study habits among students					
10	. The teacher's attitude towards the students is friendly &helpful.					
11	. The teacher is available and accessible in the Department.					
12	. The evaluation process is fair and unbiased.					
13	. Regular and timely feedback is given on our performance.					
14	. Sufficient numbers of prescribed books are available in the Library.					
15	. I have learnt and understood the subject material/s in this course.					

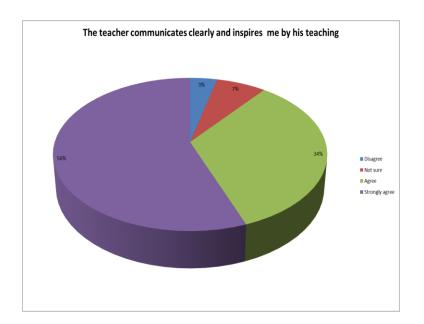
Any other Suggestions for the improvement of the teaching, learning and evaluation:



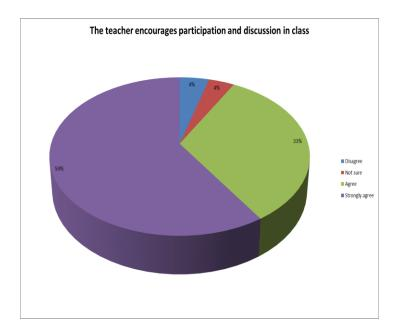
	Percent
Disagree	2.9
Not sure	2.9
Agree	22.6
Strongly agree	71.7
Total	100



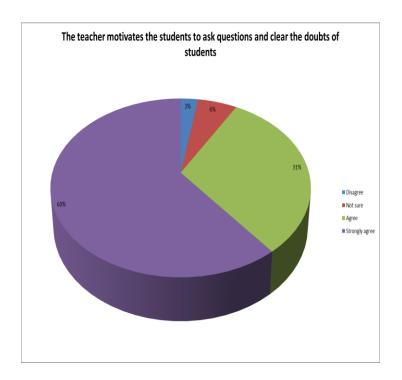
	Percent
Disagree	2.9
Not sure	4.6
Agree	38
Strongly agree	54.6
Total	100



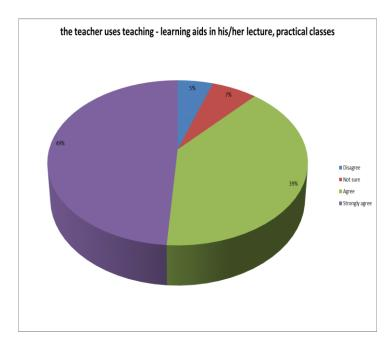
	Percent
Disagree	3.7
Not sure	6.9
Agree	33.7
Strongly agree	55.7
Total	100



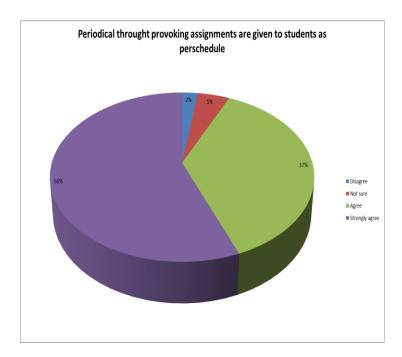
	Percent
Disagree	4.3
Not sure	3.7
Agree	32.9
Strongly agree	59.2
Total	100



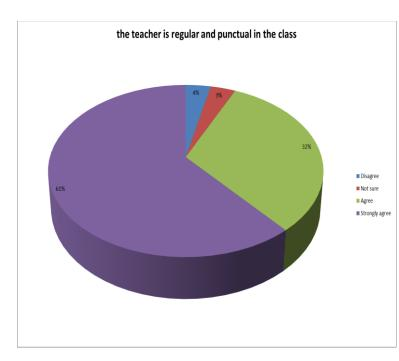
	Percent
Disagree	2.6
Not sure	5.7
Agree	31.1
Strongly agree	60.6
Total	100



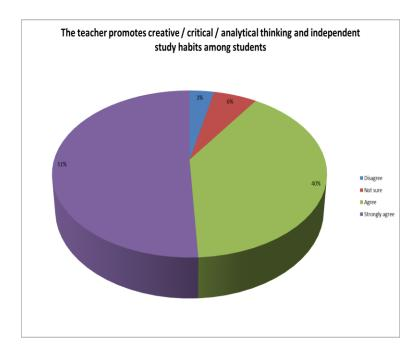
	Percent
Disagree	5.2
Not sure	6.6
Agree	39.4
Strongly agree	48.9
Total	100



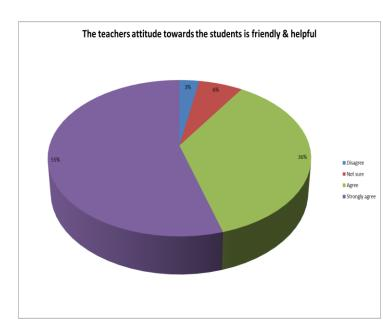
	Percent
Disagree	2.3
Not sure	4.6
Agree	37.1
Strongly agree	56
Total	100



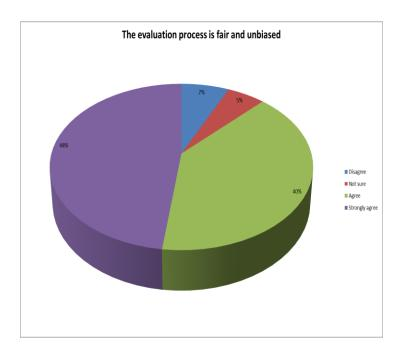
	Percent
Disagree	3.4
Not sure	3.4
Agree	32
Strongly agree	61.2
Total	100



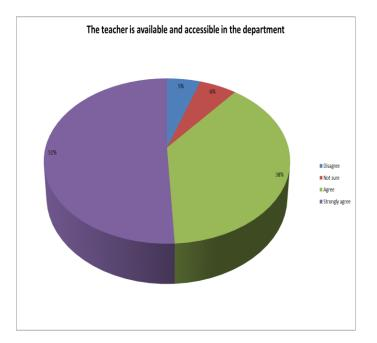
	Percent
Disagree	3.4
Not sure	6
Agree	39.7
Strongly agree	50.9
Total	100



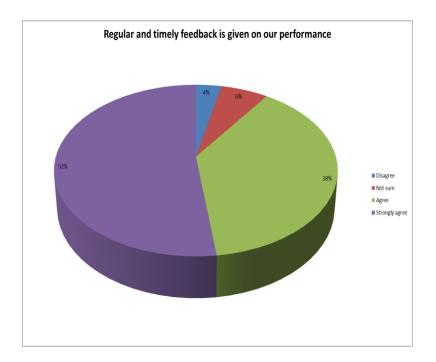
	Percent
Disagree	2.9
Not sure	6.3
Agree	36.3
Strongly agree	54.6
Total	100



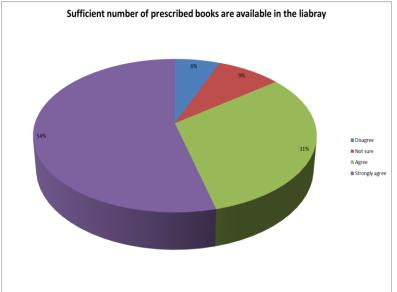
	Percent
Disagree	5.1
Not sure	5.7
Agree	38.3
Strongly agree	50.9
Total	100



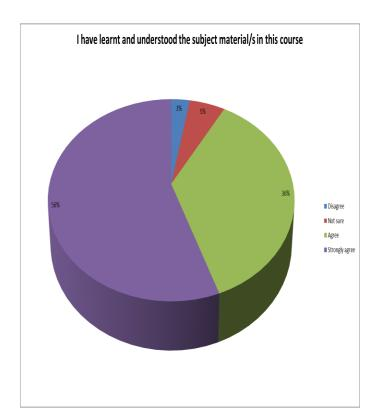
	Percent
Disagree	6.9
Not sure	5.4
Agree	39.7
Strongly agree	48
Total	100



	Percent
Disagree	3.4
Not sure	6.3
Agree	38.3
Strongly agree	52
Total	100



	Percent
Disagree	6
Not sure	8.6
Agree	31.4
Strongly agree	54
Total	100



	Percent
Disagree	2.9
Not sure	5.4
Agree	36.3
Strongly agree	55.4
Total	100

More than 50% of students strongly agree the statements positively. 30% of students agree the questions. Only 3% of the students Disagree the students. This shows the high level of satisfaction of students towards the Teaching, learning and curriculum of Periyar Arts College.