



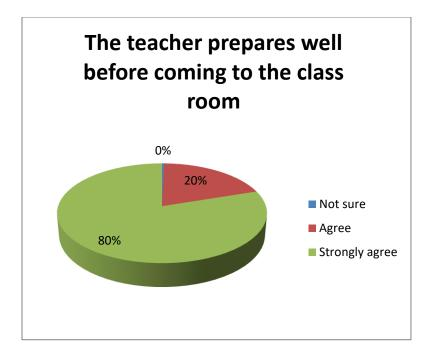
## STUDENTS FEEDBACK 2019-2020-ANALYSIS

## **QUESTIONNAIRE**

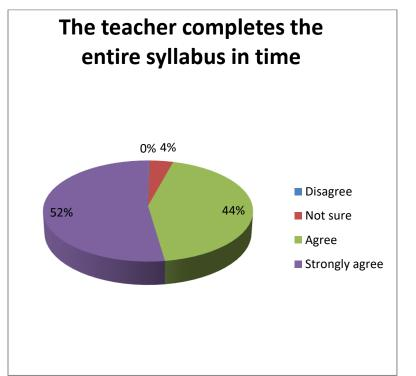
Directions: For each item please indicate your level of satisfaction with the following statement by choosing  $\square$  a score between 0 and 4.(4 – strongly agree, 3 - agree, 2 – not sure, 1 – disagree, 0 – strongly disagree)

Desc	cription	4	3	2	1	0
1. 1	The teacher prepares well before coming to the class room.					
2. 1	The teacher completes the entire syllabus in time.					
3. 1	The teacher communicates clearly and inspires me by his teaching.					
4. 1	The teacher encourages participation and discussion in class.					
	The teacher motivates the students to ask questions and clear the doubts of students.					
6. 1	The teacher uses modern teaching-learning aids in his/her lecture.					
	Periodical thought-provoking assignments are given to students as per schedule.					
8. 1	The teacher is regular and punctual in the class.					
	The teacher promotes creative/critical/analytical thinking and ndependent study habits among students					
10. 1	The teacher's attitude towards the students is friendly &helpful.					
11. 7	The teacher is available and accessible in the Department.					
12.	The evaluation process is fair and unbiased.					
13.	Regular and timely feedback is given on our performance.					
14. 9	Sufficient number of prescribed books are available in the Library.					
15.	I have learnt and understood the subject material/s in this course.					

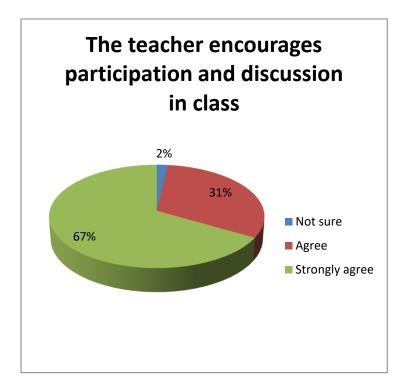
Any other Suggestions for the improvement of the teaching, learning and evaluation:



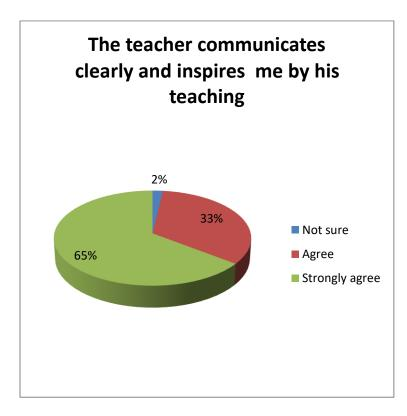
	Percent
Not sure	0.3
Agree	19.7
Strongly agree	80.0
Total	100



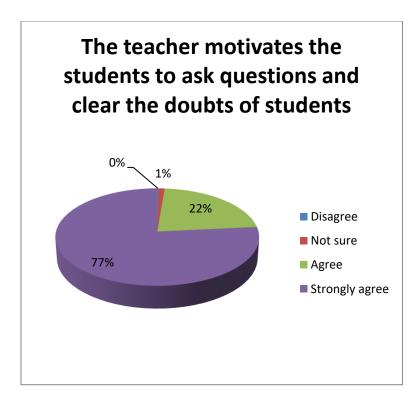
	Percent
Disagree	0.2
Not sure	4.1
Agree	43.6
Strongly agree	52.1
Total	100



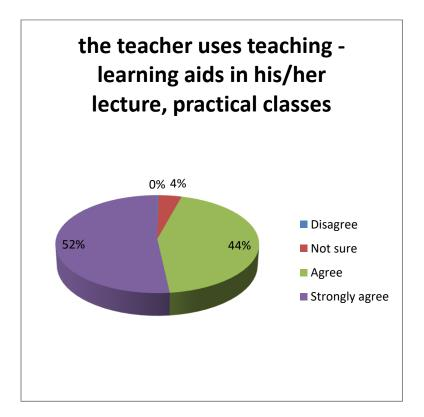
	Percent
Not sure	1.9
Agree	31.3
Strongly agree	66.8
Total	100



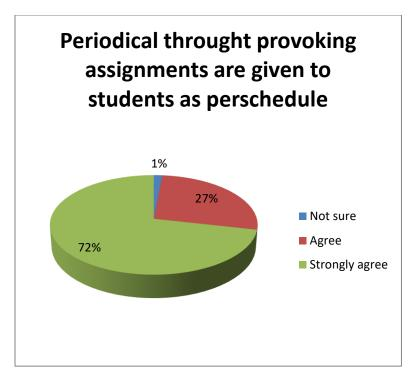
	Percent
Not sure	1.9
Agree	33.4
Strongly agree	64.7
Total	100



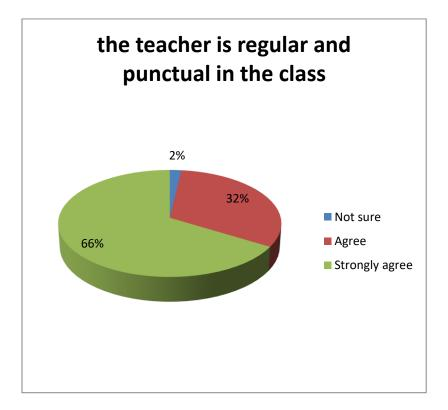
	Percent
Disagree	0.2
Not sure	1.1
Agree	22.1
Strongly agree	76.6
Total	100



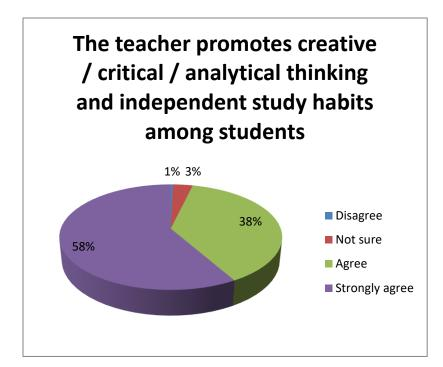
	Percent
Disagree	0.2
Not sure	4.1
Agree	43.9
Strongly agree	51.8
Total	100



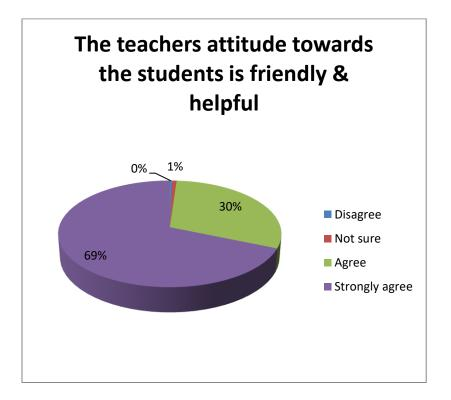
	Percent
Not sure	1.3
Agree	27
Strongly agree	71.7
Total	100



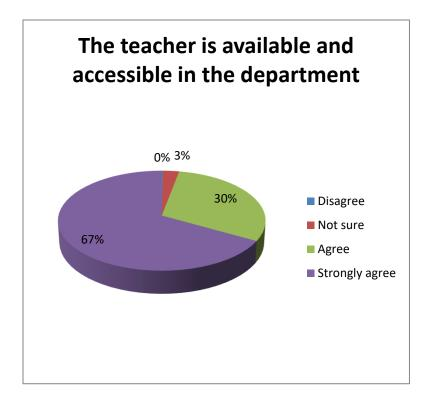
	Percent
Not sure	1.9
Agree	31.8
Strongly agree	66.3
Total	100



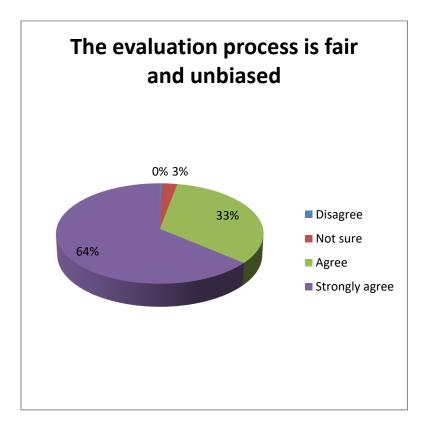
	Percent
Disagree	0.7
Not sure	3.2
Agree	38
Strongly agree	58.1
Total	100



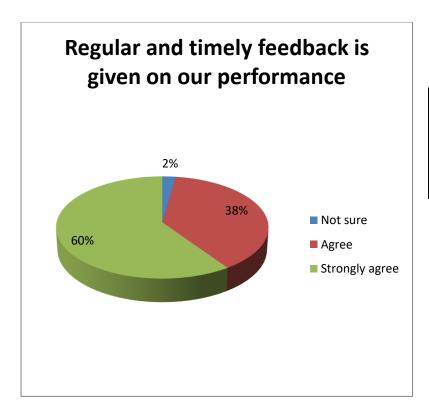
	Percent
Disagree	0.4
Not sure	0.7
Agree	30.2
Strongly agree	68.7
Total	100



	Percent
Disagree	0.2
Not sure	2.8
Agree	30.1
Strongly agree	66.9
Total	100

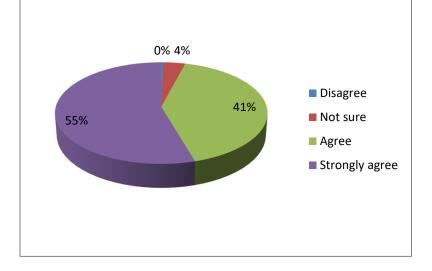


	Percent
Disagree	0.3
Not sure	2.7
Agree	33.1
Strongly agree	63.9
Total	100

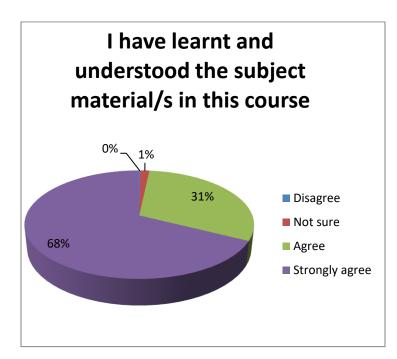


	Percent
Not sure	2.1
Agree	38.2
Strongly agree	59.7
Total	100

Sufficient number of prescribed books are available in the liabray



	Percent
Disagree	0.3
Not sure	3.8
Agree	41.3
Strongly agree	54.6
Total	100



	Percent
Disagree	0.1
Not sure	1.6
Agree	30.7
Strongly agree	67.6
Total	100

Nearly 70% of students strongly agree to the questions which shows the high level of satisfaction of the students.