

## PERIYAR ARTS COLLEGE, CUDDALORE INTERNAL QUALITY ASSURANCE CELL



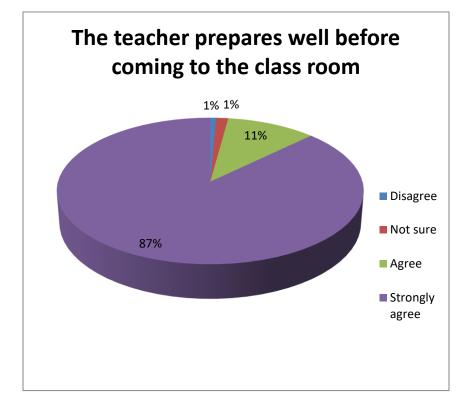
## **STUDENTS FEEDBACK 2018-2019- ANALYSIS**

## QUESTIONNAIRE

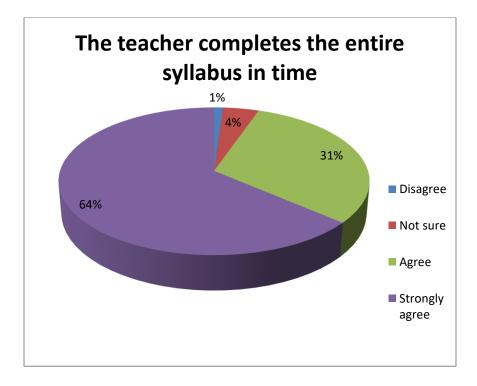
Directions: For each item please indicate your level of satisfaction with the following statement by choosing  $\Box$ a score between 0 and 4.( **4** – **strongly agree**, **3** – **agree**, **2** – **not sure**, **1** – **disagree**, **0** – **strongly disagree**)

De	scription	4	3	2	1	0
1.	The teacher prepares well before coming to the class room.					
2.	The teacher completes the entire syllabus in time.					
3.	The teacher communicates clearly and inspires me by his teaching.					
4.	The teacher encourages participation and discussion in class.					
5.	The teacher motivates the students to ask questions and clear the doubts of students.					
6.	The teacher uses modern teaching-learning aids in his/her lecture.					
7.	Periodical thought-provoking assignments are given to students as per schedule.					
8.	The teacher is regular and punctual in the class.					
9.	The teacher promotes creative/critical/analytical thinking and independent study habits among students					
10.	The teacher's attitude towards the students is friendly &helpful.					
11.	The teacher is available and accessible in the Department.					
12.	The evaluation process is fair and unbiased.					
13.	Regular and timely feedback is given on our performance.					
14.	Sufficient number of prescribed books are available in the Library.					
15.	I have learnt and understood the subject material/s in this course.					

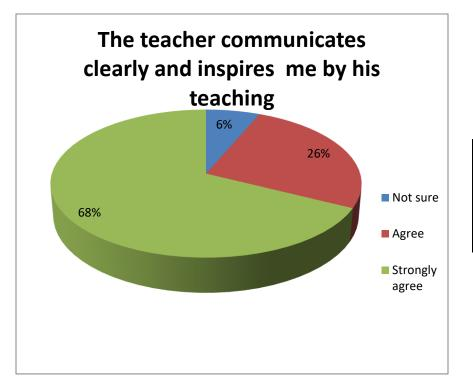
Any other Suggestions for the improvement of the teaching, learning and evaluation:



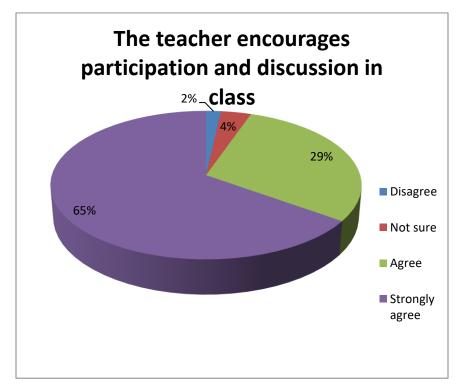
	Percent
Disagree	0.8
Not sure	1.4
Agree	10.7
Strongly agree	87.2
Total	100



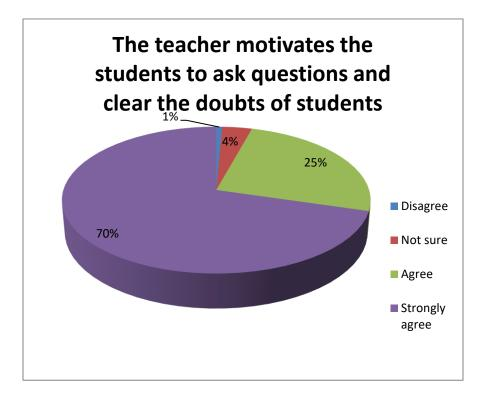
	Percent
Disagree	1.1
Not sure	4.3
Agree	31
Strongly agree	63.7
Total	100



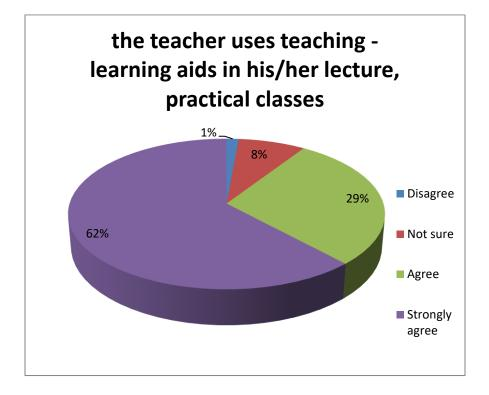
	Percent
Not sure	6.4
Agree	26
Strongly agree	67.6
Total	100



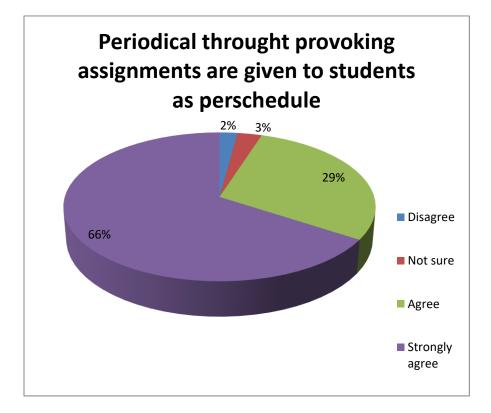
	Percent
Disagree	1.8
Not sure	3.6
Agree	29.5
Strongly agree	65.1
Total	100



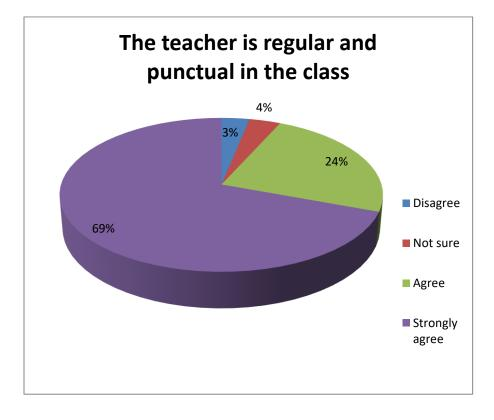
	Percent
Disagree	0.7
Not sure	3.6
Agree	25.3
Strongly agree	70.5
Total	100



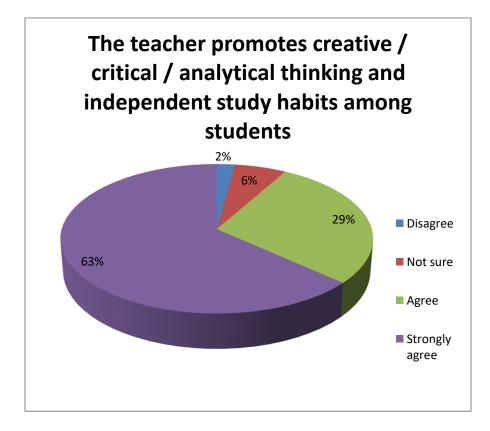
	Percent
Disagree	1.4
Not sure	7.8
Agree	28.8
Strongly agree	61.9
Total	100



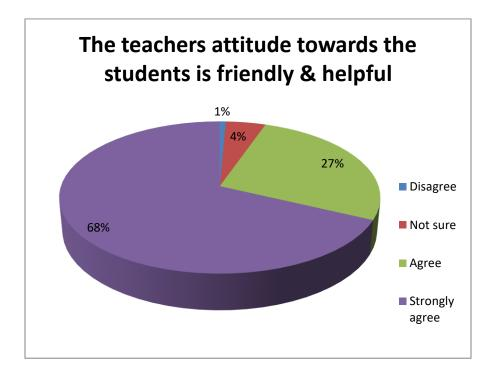
	Percent
Disagree	2.2
Not sure	2.8
Agree	29.2
Strongly agree	65.8
Total	100



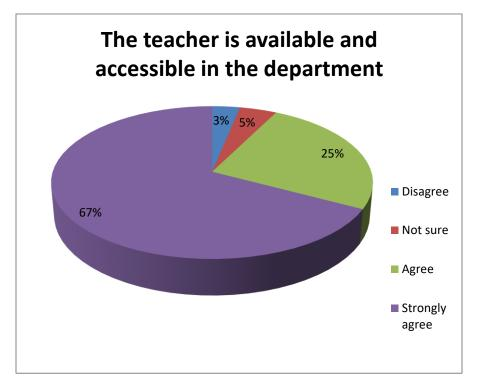
	Percent
Disagree	3.2
Not sure	3.6
Agree	23.8
Strongly agree	69.4
Total	100



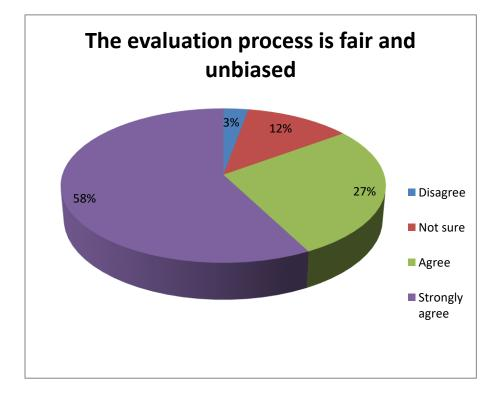
	Percent
Disagree	2.1
Not sure	6
Agree	28.5
Strongly agree	63.3
Total	100



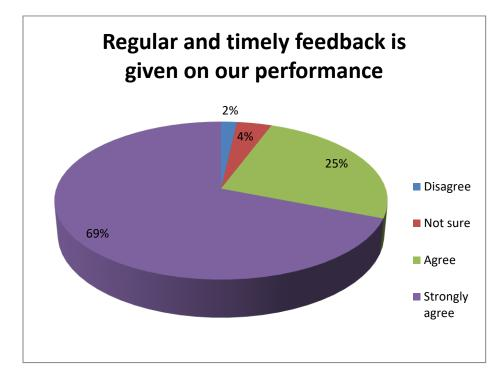
	Percent
Disagree	0.7
Not sure	4.6
Agree	26.7
Strongly agree	68
Total	100



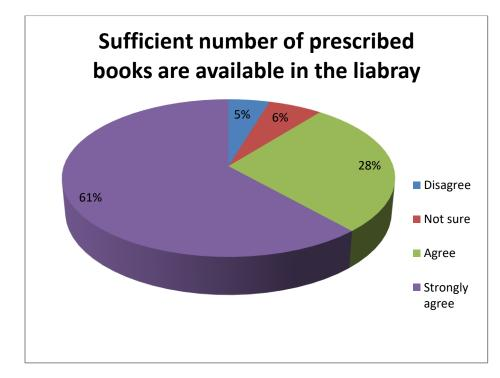
	Percent
Disagree	3.2
Not sure	4.3
Agree	25.3
Strongly agree	67.3
Total	100



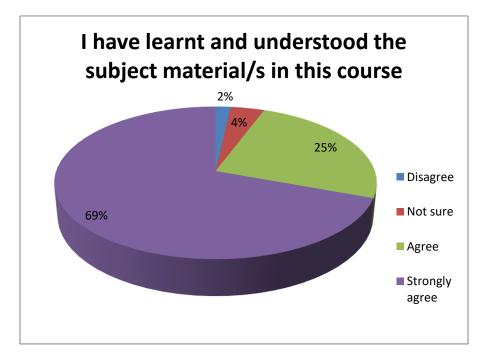
	Percent
Disagree	2.8
Not sure	12.1
Agree	27.4
Strongly agree	57.7
Total	100



	Percent
Disagree	2.8
Not sure	3.9
Agree	25.3
Strongly agree	69
Total	100



	Percent
Disagree	4.6
Not sure	6
Agree	27.8
Strongly agree	61.6
Total	100



	Percent
Disagree	1.8
Not sure	3.9
Agree	24.9
Strongly agree	69.4
Total	100

On an average of 70% students are strongly agreeing the questions and this shows the level of satisfaction of students is HIGH with the College and Teaching.