

PERIYAR ARTS COLLEGE, CUDDALORE INTERNAL QUALITY ASSURANCE CELL



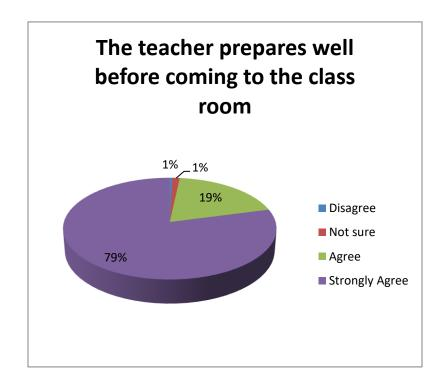
STUDENTS FEEDBACK 2017-2018 ANALYS

QUESTIONNAIRE

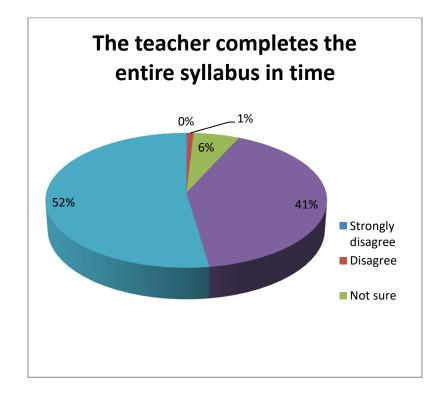
Directions:For each item please indicate your level of satisfaction with the following statement by choosing ☑a score between 0 and 4.(4 – strongly agree, 3 - agree, 2 – not sure, 1 – disagree, 0 – strongly disagree)

Desc	ription	4	3	2	1	0
1. T	he teacher prepares well before coming to the class room.					
2. T	he teacher completes the entire syllabus in time.					
3. T	The teacher communicates clearly and inspires me by his teaching.					
4. T	he teacher encourages participation and discussion in class.					
	he teacher motivates the students to ask questions and clear the loubts of students.					
6. T	he teacher uses modern teaching-learning aids in his/her lecture.					
	Periodical thought-provoking assignments are given to students as per schedule.					
8. T	he teacher is regular and punctual in the class.					
	The teacher promotes creative/critical/analytical thinking and ndependent study habits among students					
10. T	he teacher's attitude towards the students is friendly &helpful.					
11. T	he teacher is available and accessible in the Department.					
12.	The evaluation process is fair and unbiased.					
13. I	Regular and timely feedback is given on our performance.					
14. S	sufficient number of prescribed books are available in the Library.					
15. I	have learnt and understood the subject material/s in this course.					

Any other Suggestions for the improvement of the teaching, learning and evaluation:



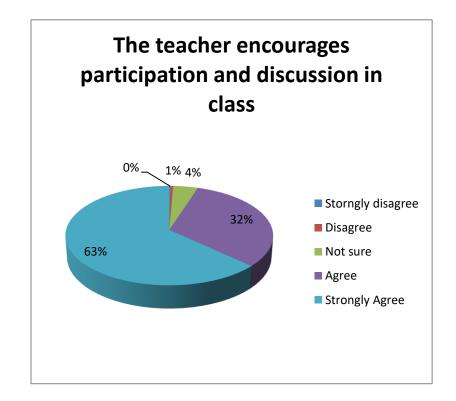
	Percent
Disagree	0.7
Not sure	1.1
Agree	19.2
Strongly Agree	79.0
Total	100



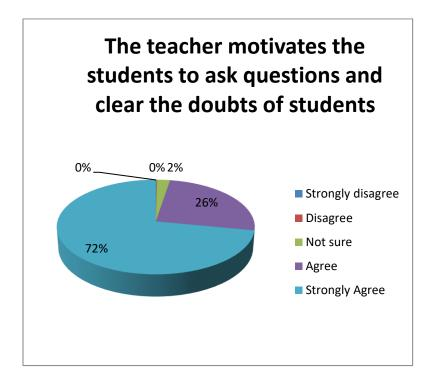
	Percent
Strongly disagree	0.1
Disagree	0.8
Not sure	5.9
Agree	40.9
Strongly agree	52.3
Total	100



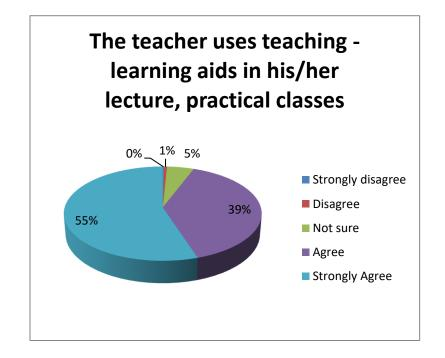
	Percent
Strongly disagree	0.1
Disagree	0.2
Not sure	3.1
Agree	32.7
Strongly Agree	63.9
Total	100



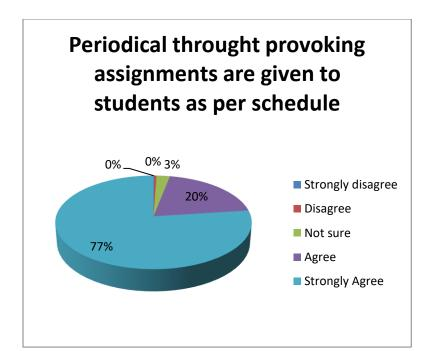
	Percent
Strongly disagree	0.2
Disagree	0.7
Not sure	4.1
Agree	31.9
Strongly Agree	63.1
Total	100



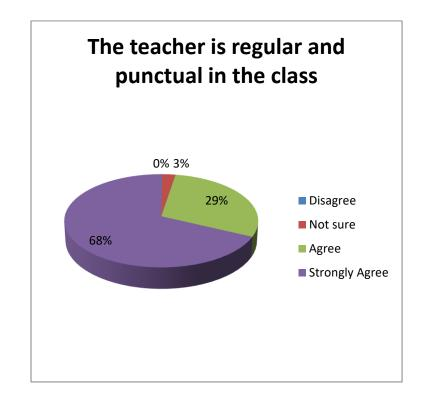
	Percent
Strongly disagree	0.1
Disagree	0.1
Not sure	2.2
Agree	25.6
Strongly Agree	72
Total	100



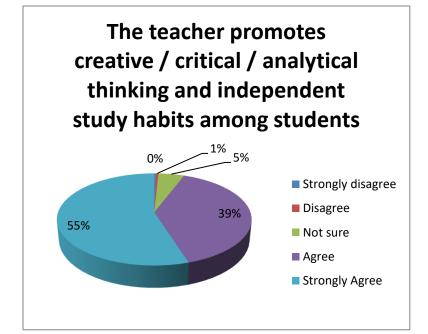
	Percent
Strongly disagree	0.2
Disagree	0.6
Not sure	5
Agree	39.1
Strongly Agree	55.1
Total	100



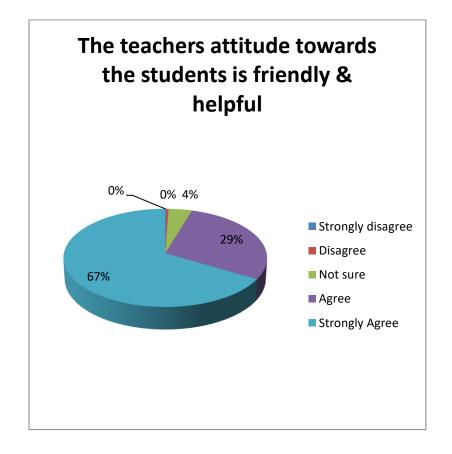
	Percent
Strongly disagree	0.1
Disagree	0.2
Not sure	2.7
Agree	19.9
Strongly Agree	77.1
Total	100



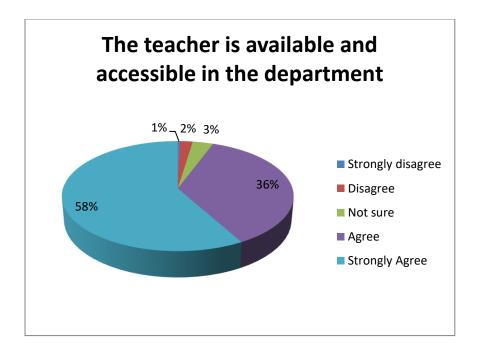
	Percent
Disagree	0.1
Not sure	2.7
Agree	29.2
Strongly Agree	68
Total	100



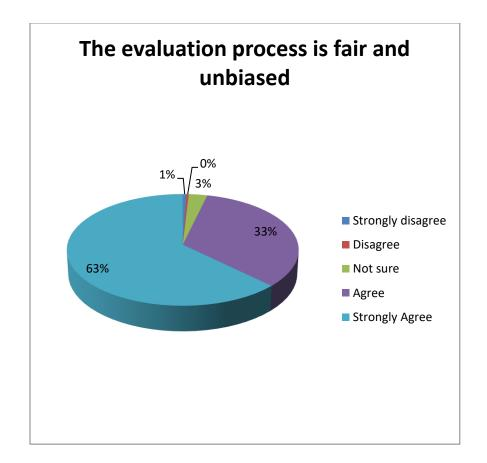
	Percent
Strongly disagree	0.1
Disagree	0.7
Not sure	5
Agree	39.3
Strongly Agree	54.9
Total	100



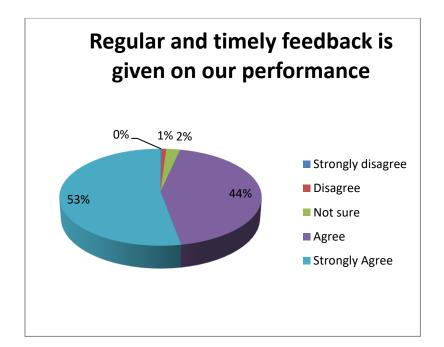
	Б ,
	Percent
Strongly	0.4
disagree	0.1
Disagree	0.3
Not sure	4.1
Agree	28.8
Strongly	66.7
Agree	00.7
Total	100



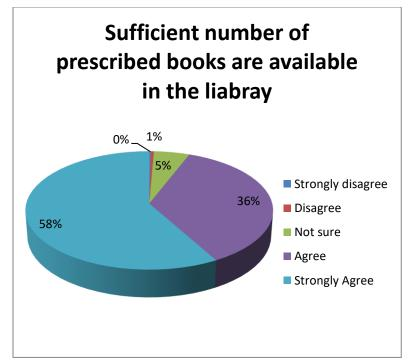
	Percent
Strongly disagree	0.7
Disagree	2
Not sure	3.1
Agree	36.2
Strongly Agree	58.0
Total	100



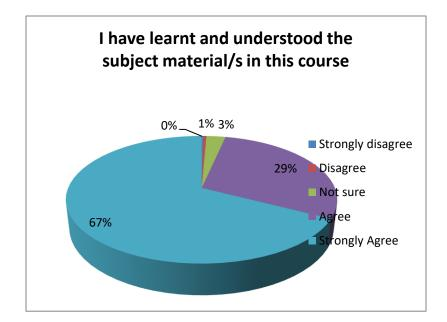
	Percent
Strongly disagree	0.8
Disagree	0.3
Not sure	2.8
Agree	33.3
Strongly Agree	62.8
Total	100



	Percent
Strongly disagree	0.2
Disagree	0.8
Not sure	2.3
Agree	43.8
Strongly Agree	52.9
Total	100



	Percent
Strongly disagree	0.1
Disagree	0.7
Not sure	5.1
Agree	36
Strongly Agree	58.1
Total	100



	Percent
Strongly disagree	0.2
Disagree	0.7
Not sure	2.7
Agree	29.2
Strongly Agree	67.2
Total	100

An average of 02% responded with Strongly disagree. 65% of students are satisfied with the Teaching, Learning. Only 3% give not sure answers. This shows the level of satisfaction of the student is high.