



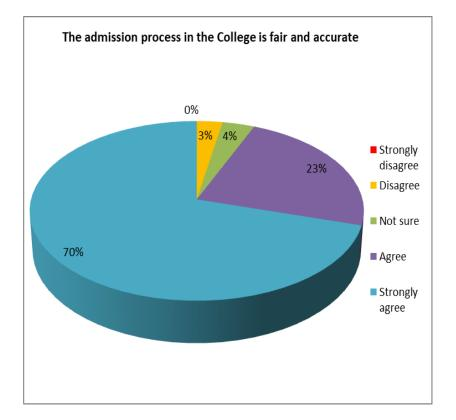
PARENTS FEEDBACK 2021-2022- ANALYSIS

QUESTIONNAIRE

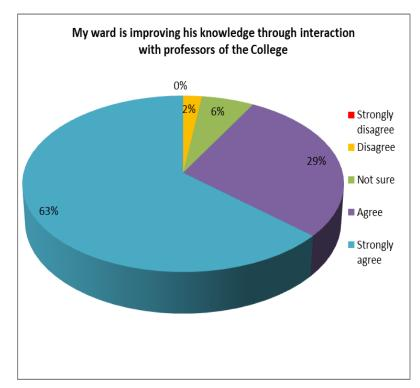
Directions: For each item please indicate your level of satisfaction with the following statement by choosing \square a score between 0 and 4.(4 – strongly agree, 3 - agree, 2 – not sure, 1 – disagree, 0 – strongly disagree)

Sy	llabus, Teaching, Learning and Evaluation:	4	3	2	1	0
1.	The admission process in the College is fair and accurate.					
2.	My ward is improving his knowledge through interaction with professors of the College.					
3.	The discipline in the College is good.					
4.	The atmosphere in the College is conducive for learning.					
5.	The Infrastructure facilities like Library, Computer Labs, Canteen and other campus facilities are more satisfied					
6.	The College information is accessible to all.					
7.	There is a positive change in the behavior of my ward after joining the College.					
8.	The quality of Academic Resources namely teachers, course material, etc., are highly satisfied.					
9.	The curriculum of the course is well designed and promotes learning experience of the students.					
10	Employability is given focus in the curriculum design.					
11	The courses are more relevant to the latest technology.					
12	More encouragement is given to students for participation in various Co-curricular activities.					
13	The treatment of the students by the faculty in teaching and evaluation is non-discriminatory and fair.					
14	The College Employees are very Cooperative.					
15	The overall Personality Development of your ward during the degree course is up to the mark .					

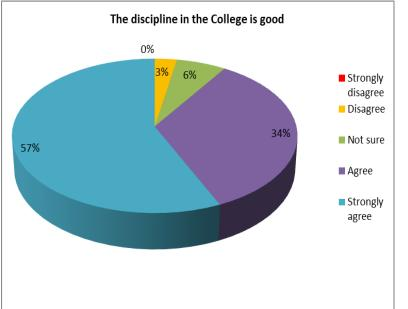
Any other comments:



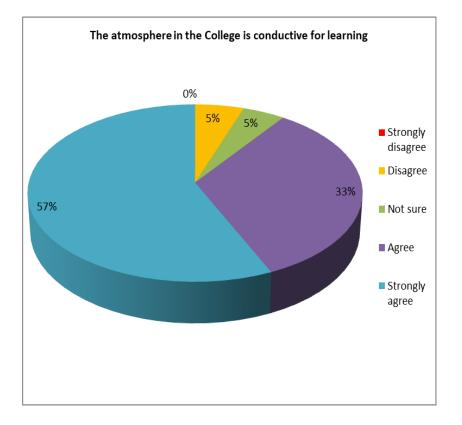
	Percent
Strongly disagree	0
Disagree	2.8
Not sure	3.5
Agree	23.2
Strongly agree	70.5
Total	100



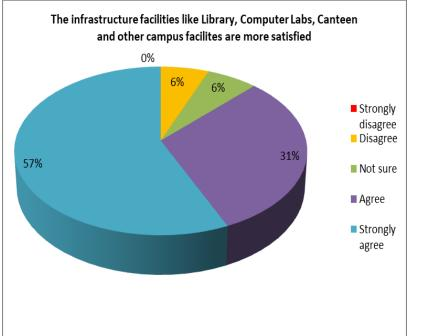
	Percent
Strongly disagree	0
Disagree	2.1
Not sure	6
Agree	28.5
Strongly agree	63.4
Total	100



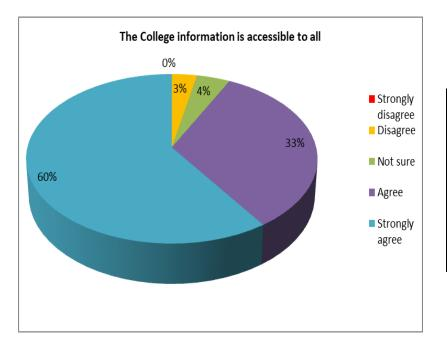
	Percent
Strongly disagree	0
Disagree	2.8
Not sure	6.3
Agree	34.2
Strongly agree	56.7
Total	100



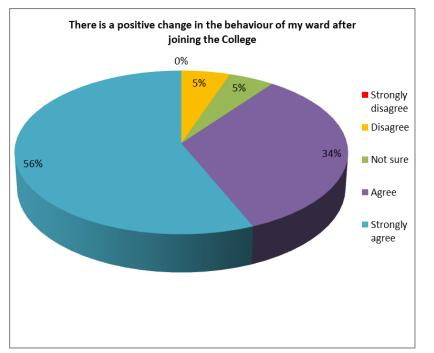
	Percent
Strongly disagree	0
Disagree	5.3
Not sure	4.6
Agree	33.5
Strongly agree	56.6
Total	100



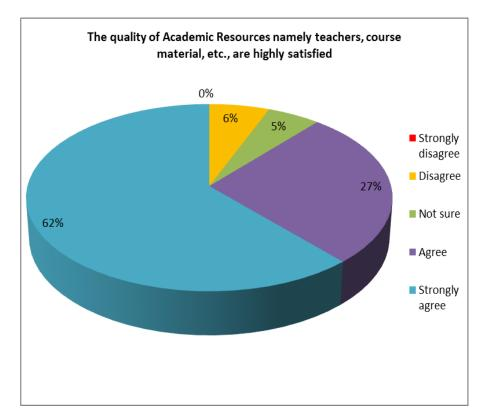
	Percent
Strongly disagree	0
Disagree	6
Not sure	6.3
Agree	31
Strongly agree	56.7
Total	100



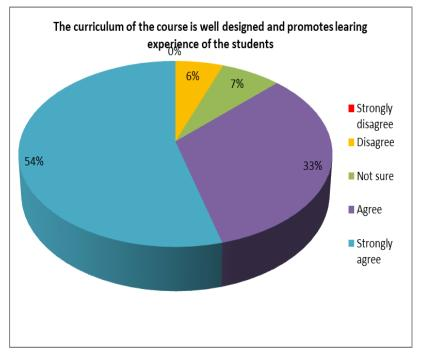
	Percent
Strongly disagree	0
Disagree	3.2
Not sure	4.2
Agree	33.1
Strongly agree	59.5
Total	100



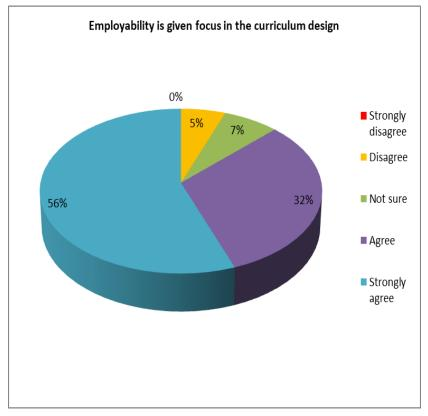
	Percent
Strongly disagree	0
Disagree	5.3
Not sure	4.9
Agree	33.5
Strongly agree	56.3
Total	100



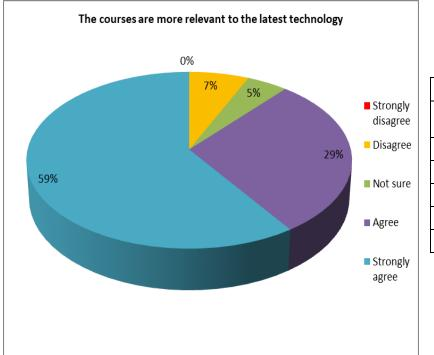
	Percent
Strongly disagree	0
Disagree	6
Not sure	5.3
Agree	27.1
Strongly agree	61.6
Total	100



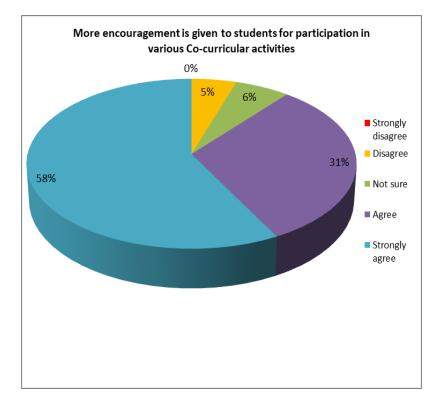
	Percent
Strongly disagree	0
Disagree	5.6
Not sure	7
Agree	33.1
Strongly agree	54.3
Total	100



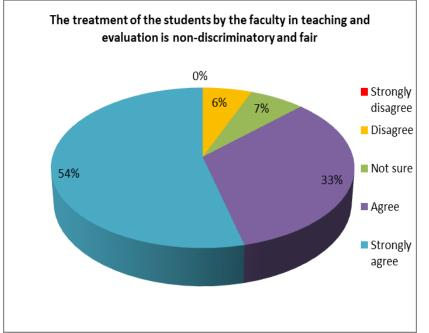
Percent
0
5.4
7
31.9
55.7
100



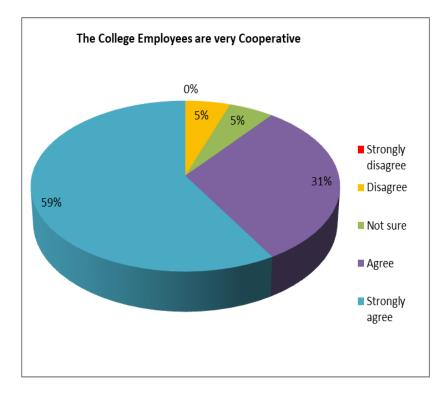
	Percent
Strongly disagree	0
Disagree	6.7
Not sure	4.7
Agree	29.2
Strongly agree	59.4
Total	100



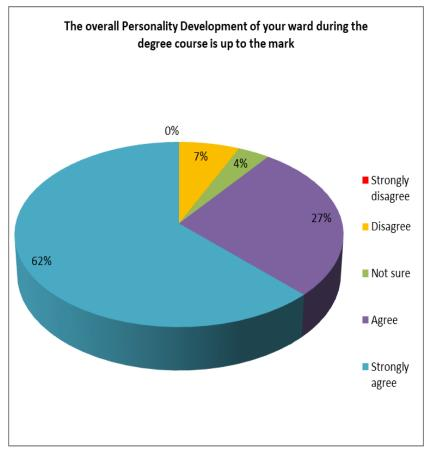
	Percent
Strongly disagree	0
Disagree	4.9
Not sure	6
Agree	31.3
Strongly agree	57.8
Total	100



	Percent
Strongly disagree	0
Disagree	6
Not sure	6.7
Agree	33.5
Strongly agree	53.8
Total	100



	Percent
Strongly disagree	0
Disagree	5.3
Not sure	5.1
Agree	31
Strongly agree	58.6
Total	100



Percent
0
6.7
3.6
27.4
62.3
100