

## PERIYAR ARTS COLLEGE, CUDDALORE



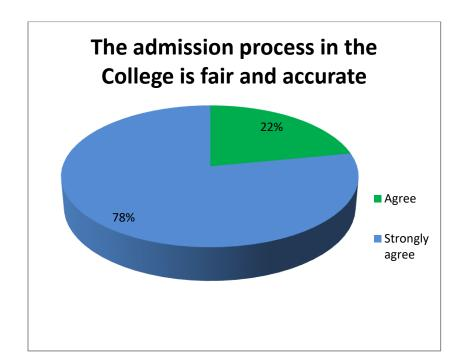


## PARENTS FEEDBACK 2019-2020- ANALYSIS

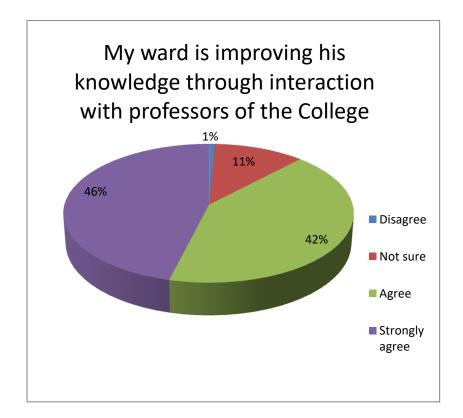
## **QUESTIONNAIRE**

Syl	labus, Teaching, Learning and Evaluation:	4	3	2	1	0
1.	The admission process in the College is fair and accurate.					
2.	My ward is improving his knowledge through interaction with professors of the College.					
3.	The discipline in the College is good.					
4.	The atmosphere in the College is conducive for learning.					
5.	The Infrastructure facilities like Library, Computer Labs, Canteen and other campus facilities are more satisfied					
6.	The College information is accessible to all.					
7.	There is a positive change in the behavior of my ward after joining the College.					
8.	The quality of Academic Resources namely teachers, course material, etc., are highly satisfied.					
9.	The curriculum of the course is well designed and promotes learning experience of the students.					
10.	Employability is given focus in the curriculum design.					
11.	The courses are more relevant to the latest technology.					
12.	More encouragement is given to students for participation in various Co-curricular activities.					
13.	The treatment of the students by the faculty in teaching and evaluation is non-discriminatory and fair.					
14.	The College Employees are very Cooperative.					
15.	The overall Personality Development of your ward during the degree course is up to the mark .					

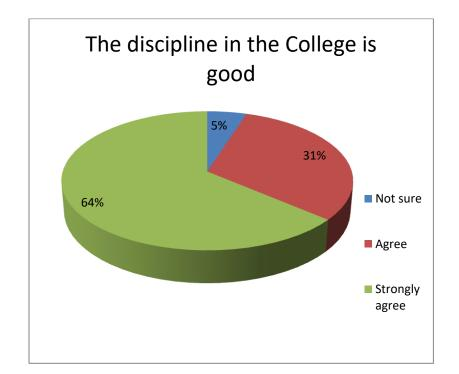
Any other comments:



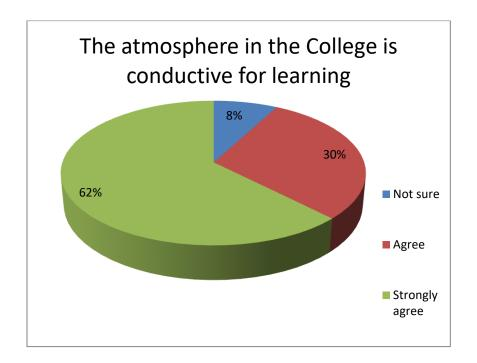
	Percent
Agree	22
Strongly agree	78
Total	100



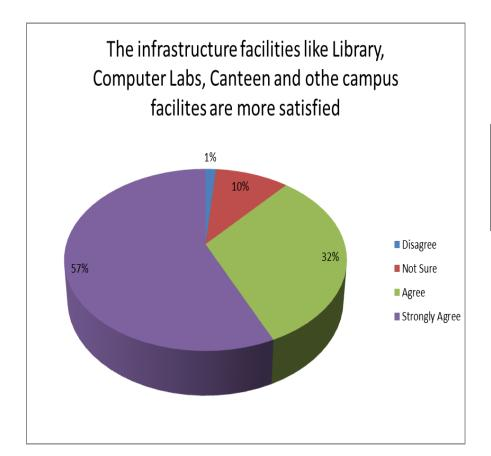
	Percent
Disagree	0.8
Not sure	11.3
Agree	41.8
Strongly agree	46.1
Total	100



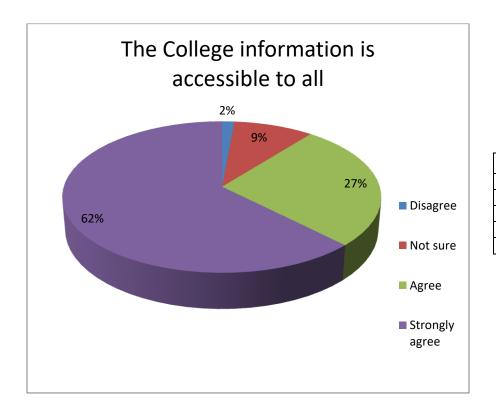
	Percent
Not sure	5
Agree	31.2
Strongly agree	63.8
Total	100



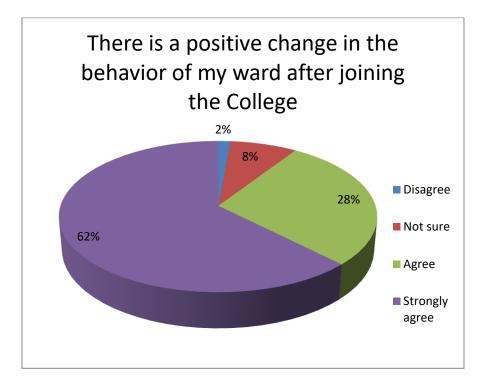
	Percent
Not sure	7.8
Agree	29.8
Strongly agree	62.4
Total	100



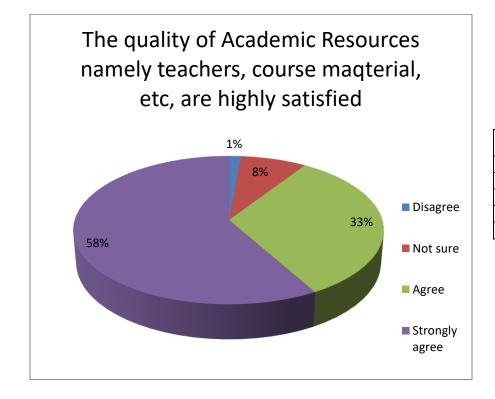
	Percent
Disagree	1.4
Not sure	9.9
Agree	31.9
Strongly Agree	56.8
Total	100



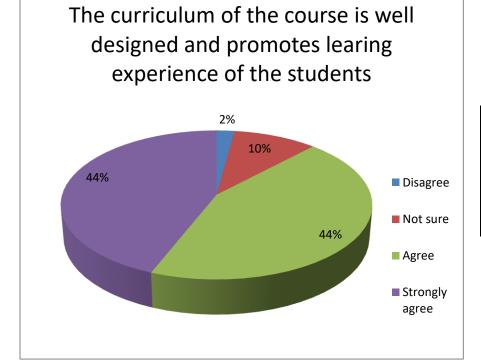
	Percent
Disagree	1.6
Not sure	9.2
Agree	27
Strongly agree	62.2
Total	100



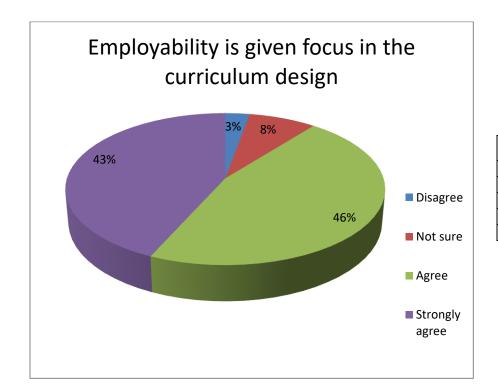
	Percent
Disagree	1.6
Not sure	7.8
Agree	28.4
Strongly agree	62.2
Total	100



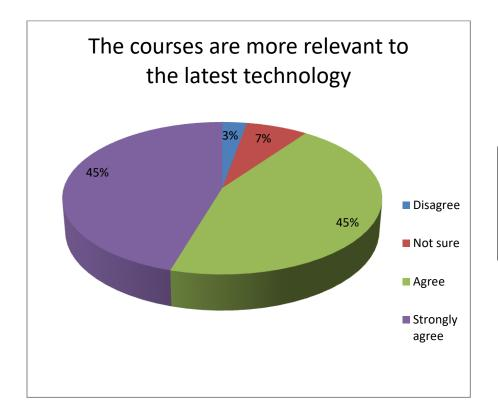
	Percent
Disagree	1.4
Not sure	7.8
Agree	32.6
Strongly agree	58.2
Total	100



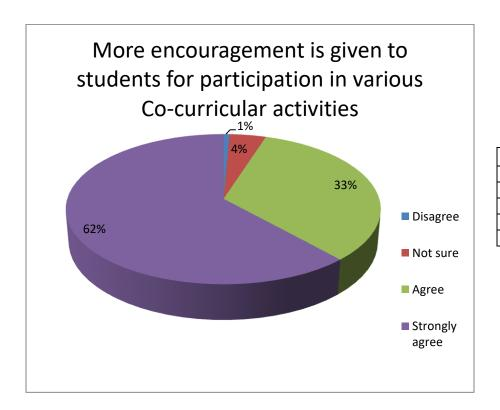
	Percent
Disagree	2.1
Not sure	9.9
Agree	44
Strongly agree	44
Total	100



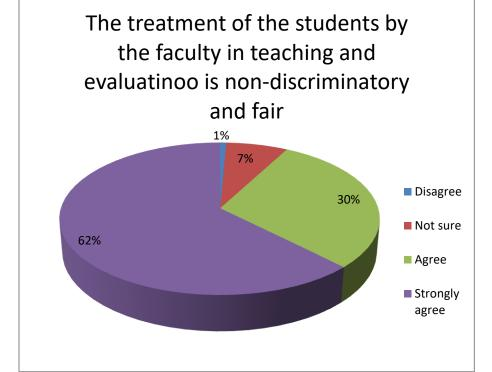
	Percent
Disagree	2.8
Not sure	7.8
Agree	46.1
Strongly agree	43.3
Total	100



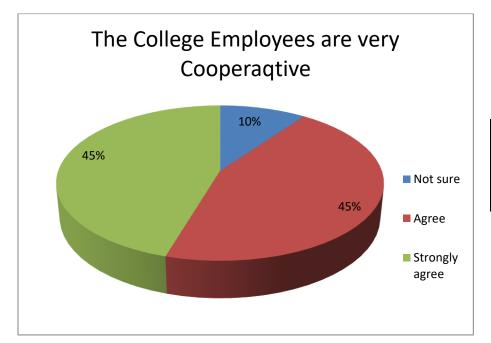
	Percent
Disagree	2.8
Not sure	7.1
Agree	44.7
Strongly agree	45.4
Total	100



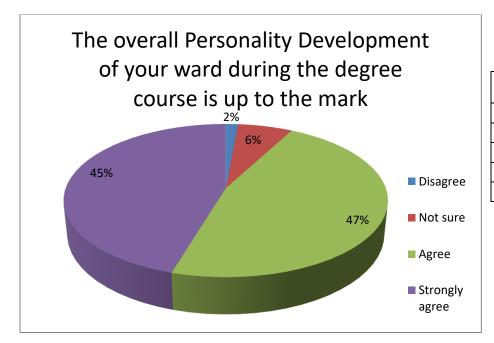
	Percent
Disagree	0.7
Not sure	4.3
Agree	33.3
Strongly agree	61.7
Total	100



	Percent
Disagree	0.7
Not sure	7.1
Agree	29.8
Strongly agree	62.4
Total	100



	Percent
Not sure	9.9
Agree	44.7
Strongly agree	45.4
Total	100



	Percent
Disagree	1.6
Not sure	6.2
Agree	46.8
Strongly agree	45.4
Total	100

90 percentage of Parents agree with the statements (46% Strongly agree, 47% agree). Only 1 percent of Parents disagree with the statements. As a result, we can conclude that, the parents are with high level of satisfaction with the College.