

PERIYAR ARTS COLLEGE, CUDDALORE





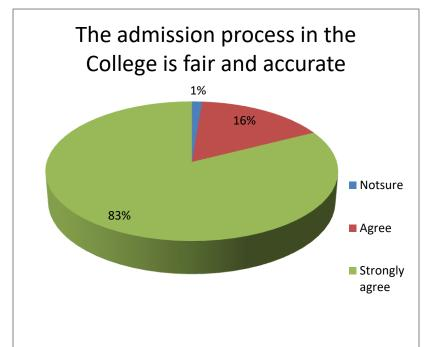
PARENTS FEEDBACK 2018-2019 ANALYSIS

QUESTIONNAIRE

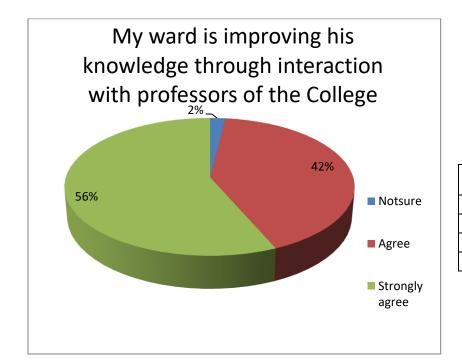
Directions: For each item please indicate your level of satisfaction with the following statement by choosing □ a score between 0 and 4.(4 – strongly agree, 3 - agree, 2 – not sure, 1 –disagree, 0 –strongly disagree)

Syllabus, Teaching, Learning and Evaluation:		4	3	2	1	0
1.	The admission process in the College is fair and accurate.					
2.	My ward is improving his knowledge through interaction with professors of the College.					
3.	The discipline in the College is good.					
4.	The atmosphere in the College is conducive for learning.					
5.	The Infrastructure facilities like Library, Computer Labs, Canteen and other campus facilities are more satisfied					
6.	The College information is accessible to all.					
7.	There is a positive change in the behavior of my ward after joining the College.					
8.	The quality of Academic Resources namely teachers, course material, etc., are highly satisfied.					
9.	The curriculum of the course is well designed and promotes learning experience of the students.					
10.	Employability is given focus in the curriculum design.					
11.	The courses are more relevant to the latest technology.					
12.	More encouragement is given to students for participation in various Co-curricular activities.					
13.	The treatment of the students by the faculty in teaching and evaluation is non-discriminatory and fair.					
14.	The College Employees are very Cooperative.					
15.	The overall Personality Development of your ward during the degree course is up to the mark .					

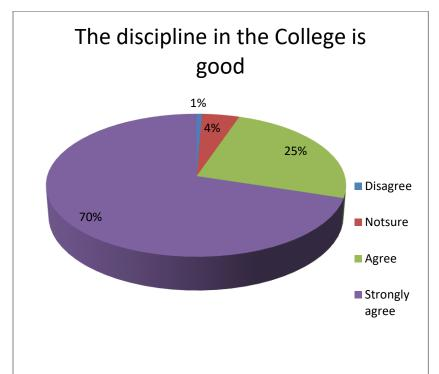
Any other comments:



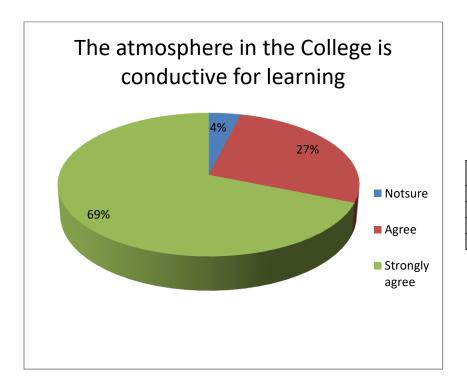
	Percent
Not sure	1.2
Agree	16.2
Strongly agree	82.6
Total	100



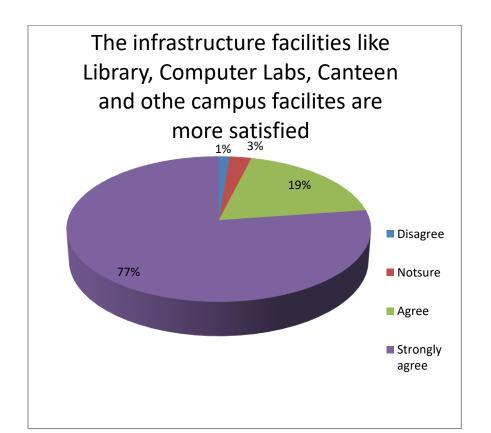
	Percent
Not sure	1.9
Agree	41.7
Strongly agree	56.4
Total	100



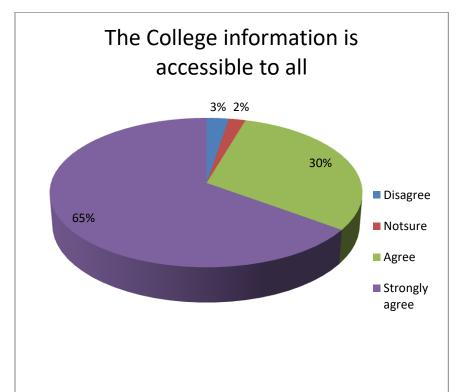
	Percent
Disagree	0.6
Not sure	4.4
Agree	24.9
Strongly agree	70.1
Total	100



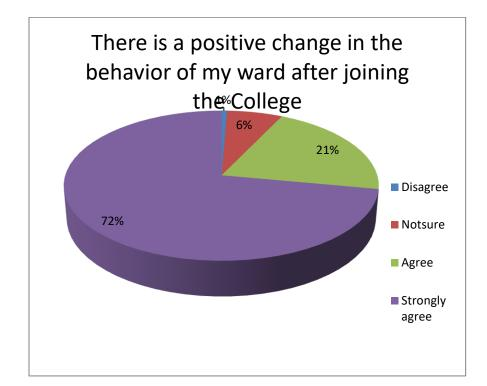
	Percent
Not sure	3.9
Agree	27.3
Strongly agree	68.8
Total	100



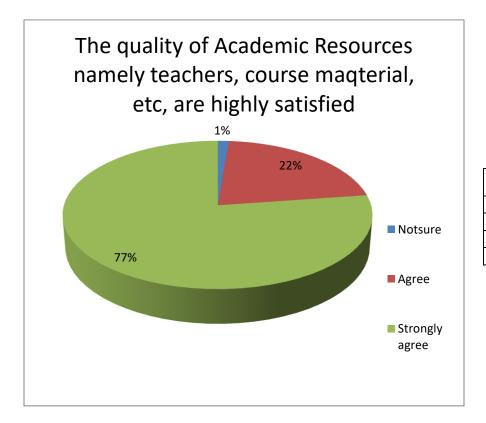
	Percent
Disagree	1.3
Notsure	2.6
Agree	18.8
Strongly agree	77.3
Total	100



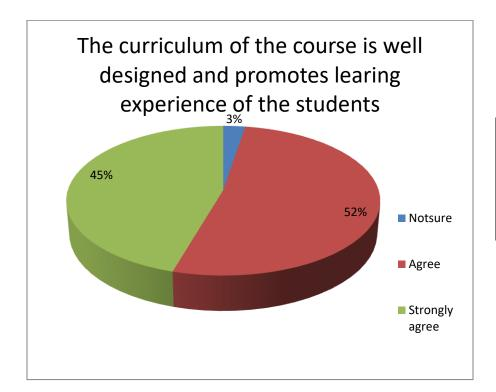
	Percent
Disagree	2.8
Not sure	1.9
Agree	30.4
Strongly agree	64.9
Total	100



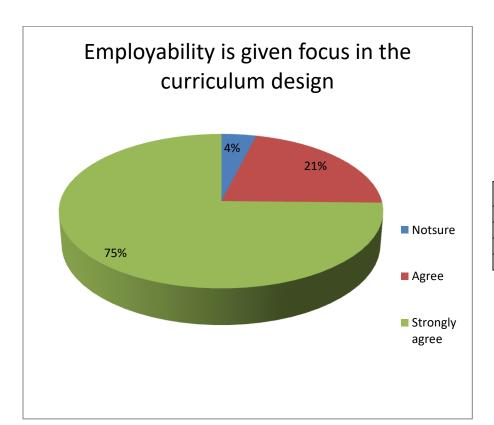
	Percent
Disagree	0.7
Not sure	6.4
Agree	20.8
Strongly agree	72.1
Total	100



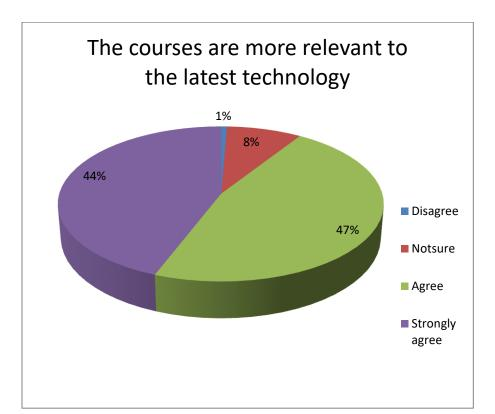
	Percent
Not sure	1.1
Agree	21.6
Strongly agree	77.3
Total	100



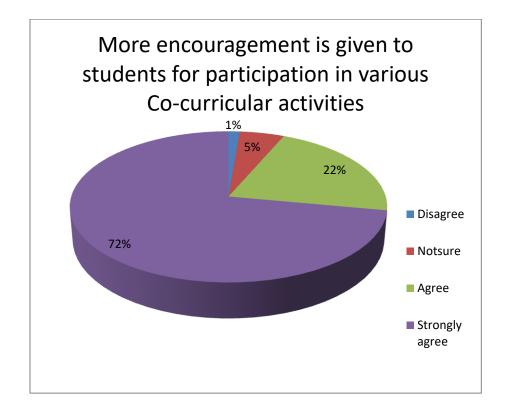
	Percent
Not sure	2.7
Agree	51.9
Strongly agree	45.4
Total	100



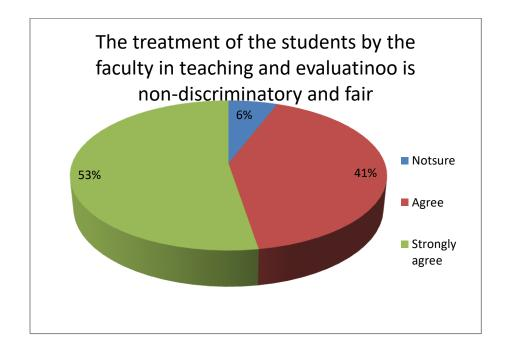
	Percent
Not sure	3.9
Agree	21.4
Strongly agree	74.7
Total	100



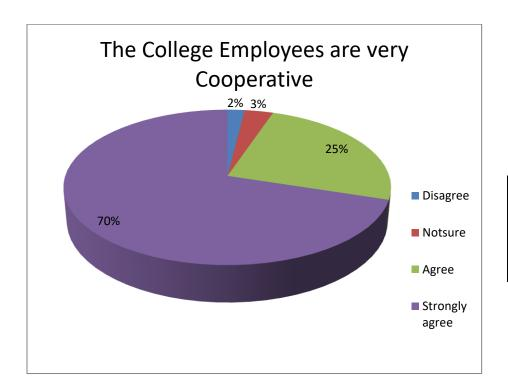
	Percent
Disagree	0.6
Not sure	8.4
Agree	46.8
Strongly agree	44.2
Total	100



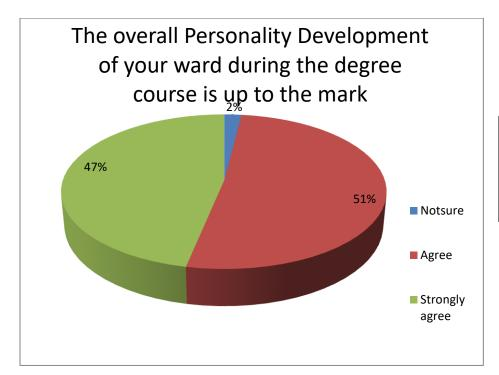
	Percent
Disagree	1.1
Not sure	5.2
Agree	21.6
Strongly agree	72.1
Total	100



	Percent
Not sure	5.8
Agree	41.4
Strongly agree	52.8
Total	100



	Percent
Disagree	1.9
Not sure	3.2
Agree	24.8
Strongly agree	70.1
Total	100



	Percent
Not sure	1.9
Agree	51.3
Strongly agree	46.8
Total	100

Nearly 47 percentage of parents Strongly agree the statements. Nearly 50 percentage of parents agree the statements. Only 1 percentage of the students are not sure about the statements. This shows the high level of satisfaction of parents about the college.